


HOLIDAYS HOMEWORK CLASS - V (2025 - 2026)

AN INTER DISCIPLINARY ART INTEGRATED PROJECT THEME- DIGITAL INDIA









Digital India is a campaign launched by the Government of India to make its services available to citizens electronically via improved online infrastructure and by increasing Internet connectivity. The initiative includes plans to connect rural areas with high-speed internet networks. It consists of three core components: the development of secure and stable digital infrastructure, delivering government services digitally, and universal digital literacy.

GUIDELINES -

- CREDIT WILL BE AWARDED TO ORIGINAL IDEAS, ILLUSTRATIONS, CREATIVE USE OF MATERIALS
- PROJECT SHOULD BE DONE VERY NEATLY
- PARENTS SHOULD HELP THEIR CHILD FOR MAKING THE PROJECT.
- SUBMISSION DATE IS 4TH JULY,2025.
- INTEGRATED PROJECT WII BE MADE ACCORDING TO THE GROUPS. THESE GROUPS WILL BE SENT YOU IN YOUR CLASS GROUPS.

ENGLISH

*Vocabulary Builder

Instructions:

• Write 5 new words you learned related to Digital India and use each word in a meaningful sentence.

Example:

- 1. Internet The internet helps us find information quickly.
- 2. Online We can attend online classes from home.
- Write this homework neatly on an A4 size sheet. Decorate it with pictures or small drawings related to technology like mobiles, computers, or digital payments.
 - Use colour pens to make it attractive.

हिंदी

- A4 size शीट पर Google से कुछ इंटरनेट से जुड़े शब्द ढूंढकर उनका वाक्य प्रयोग करें। (कोई भी 10 शब्दों से वाक्य)
- प्रतिदिन हम कई ऑनलाइन प्लेटफार्म का इस्तेमाल करते हैं अपने काम को आसान बनाने के लिए जैसे google, paytm , Amazon ,twitter आदि।
- A3 या चार्ट पेपर पर ऐसे ही कोई भी 5 ऑनलाइन प्लेटफार्म का logo बनाओ और 1 या 2 वाक्यों में बताओ कि ये किस काम आते हैं।

MATHS

- Data Collection:- Create a simple survey to gather information about digital learning access and habits. Ask the given questions to six students either from your neighbourhood or relatives.
- i)Do you have access to a digital device (Yes/No)?
- ii) How many hours per week do you use digital tools for learning (0, 1-3hrs, 4-6hrs., 7+)?
- iii) Which subjects do you learn using digital tools (Maths, English, Hindi, EVS)?
- iv) What types of digital resources do you use (apps, videos, e-books)?
- *Do all the work on A-4 size sheet.

E.V.S

- Make a poster on topic "DIGITAL INDIA" on A 4 size sheet by using colours of your choice.
- Write aims of digital India and also write about the Nine Pillars of Digital India. Using decorative material to make your project more beautiful and attractive.

HOLIDAY HOME WORK

ENGLISH

SUFFIX SPIN WHEEL

AS PART OF OUR ENGLISH HOLIDAY ACTIVITY, YOU ARE GOING TO MAKE A FUN AND CREATIVE SUFFIX SPIN WHEEL USING CARDBOARD AND COLOURFUL SHEETS.

INSTRUCTIONS:

*TAKE A PIECE OF CARDBOARD AND CUT IT INTO A CIRCLE OF 30 CM DIAMETER. DIVIDE THE CIRCLE INTO SEQUAL PARTS AND PASTE DIFFERENT COLOURFUL SHEETS ON EACH SECTION.

*IN EACH SECTION, WRITE ONE SUFFIX: -FUL, -LESS, -ING, -ED, -LY, -NESS, -ER, -EST.

*NOW, MAKE A SPINNER OR POINTER AND FIX IT AT THE CENTER USING A SPLIT PIN SO THAT IT CAN SPIN FREELY.

*DECORATE YOUR WHEEL WITH A TITLE LIKE "SPIN THE SUFFIX – FUN WITH WORDS!" AND MAKE IT ATTRACTIVE USING SKETCH PENS, DRAWINGS, OR STICKERS.

*DO CLICK TO THE GIVEN LINK FOR ASSIGNMENT

https://acrobat.adobe.com/id/urn:aaid:sc:AP:02901965-deef-4fec-b941-110e3a8f4328

https://1drv.ms/w/c/d6888723db7e3b45/EbMzinmetQpGq1zLtJOPWpsB77vKJqYaH3QqrlAdnIMchA?e=uQSBp5

हिंदी

• चार्ट पेपर या A3 शीट पर व्याकरण वृक्ष बनाएं।

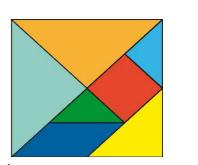



• कार्यपत्रिका के लिए लिंक

https://publuu.com/flip-book/871860/1910715

MATHS

• TANGRAM IS A CHINESE PUZZLE. USE ORIGAMI PAPER TO MAKE AN ATTRACTIVE SCENERY ON A A-3 SIZE SHEET BY TANGRAM CUTOUTS (TAKE HELP OF GEOMETRICAL CUTOUTS AND SAMPLES OF FIGURES MADE BY TANGRAM CUTOUTS).





*PRACTICE ALL THE WORK DONE IN CLASS TILL DATE.

*DO THE GIVEN ASSIGNMENT IN YOUR MATHS NOTEBOOK.

https://1drv.ms/w/c/27c262b58acc77c9/EYlz8gh4UJIjhhT2KAipO8BL9T_fSci8KAbGTZwN3eTWg?e=EW8lnC

EVS

* MAKE A MODEL ON TOPIC - SOLAR SYSTEM . YOU SHOULD MENTIONED ALL THE PLANETS AND THE SUN AND THEIR NAMES ALSO . YOU CAN SHOW YOUR CREATIVITY BY USING DIFFERENT MATERIALS FOR MAKING PLANETS AND DECORATIVE IT WITH DECORATIVE MATERIAL TO MAKE IT MORE ATTRACTIVE. DO NOT USE THERMACOL. (ROLL NO. -1 - 15)

* MAKE A MODEL OF JEWELLERY, AND ANIMAL OF YOUR CHOICE BY USING PEARLS, SHELLS, SEASTONE AND FEATHER. PASTE IT ON A3 SIZE SHEET AND THEN GIVE

SUPPORT BY CARDBOARD SHEET .BU SHOWING YOUR CREATIVITY MAKE IT BEAUTIFUL (ROLL NO. 16 -31)

• DO CLICK ON THE GIVEN LINK FOR ASSIGNMENT

https://ldrv.ms/w/c/7458c141c6788eca/EYuER_f5_elPmx5dMCNY J sBNAHjjn1p4qJqthJaw0aeRw?e=QntDU5

ART AND CRAFT

- Make paper flowers with your own creativity.
- Sample video is being shared with you

https://drive.google.com/drive/folders/1WPpnvQ-tbbdCyz7diMHOMWoJdCSr230b

COMPUTER

Roll no Description

• 1-10 Create a vertical wall hanging on the five generations of computers. Use coloured sheets for each generation, write key features, technology used, and examples. Decorate neatly, attach with ribbon or string, and add a title at the top.

- 11-20 Create chart on "Scratch Block Categories"
- 21-35 Make a colourful poster on opening screen of Ms Excel showing different elements on screen.

*Do click on the given link for assignment.

https://docs.google.com/document/d/1aYjqaVB2yQ IKEciZrtIMSnNRf0Fe7tDl/edit?usp=drivesdk&ouid=1 00266848379860989682&rtpof=true&sd=true

