



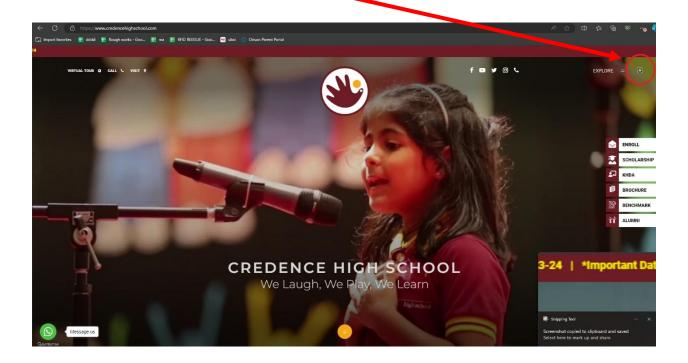
CREDENCE HIGH SCHOOL LLC

Online Books and Uniform **Purchase Guidelines**

Step 1 — Orison Portal Login

Orison School portal Login

Click on the icon on the school website:




OR

Click on the link below:

CLICK HERE TO THE PORTAL



Enter your existing Orison login credentials*:



User Name: CHSP(6 Digit Student Code)

For Example if your child's code is 16202002; the username is 'CHSP16202002' Please refer to your child's ID card for Student Code

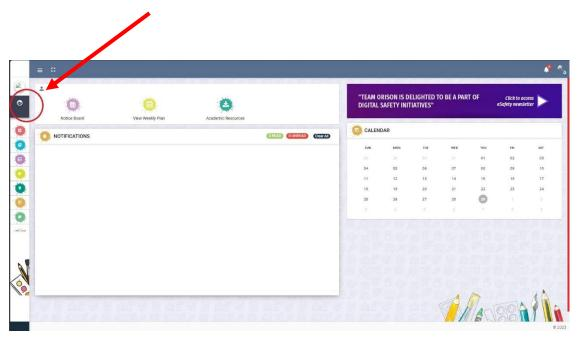
Password: 123456

* Please write to accounts 2@credencehighschool.com if you encounter any difficulties logging in.

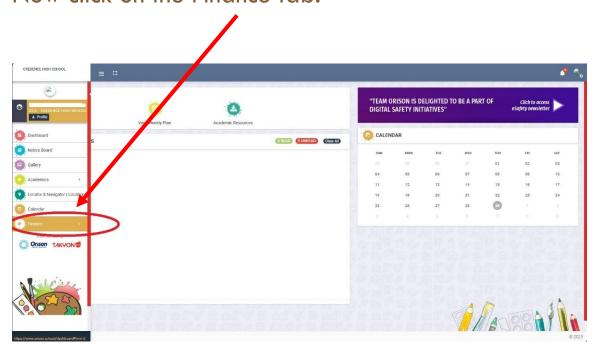


Step 3 — Navigate to Finance Tab

Click on the icon:



Now click on the Finance tab:





CREDENCE HIGH SCHOOL



Payment History

Fee Details

Fee Payment

Transport Payment Details

Receipt

Fee Summary Details

For tuition fee payment.

For transport fee payment.

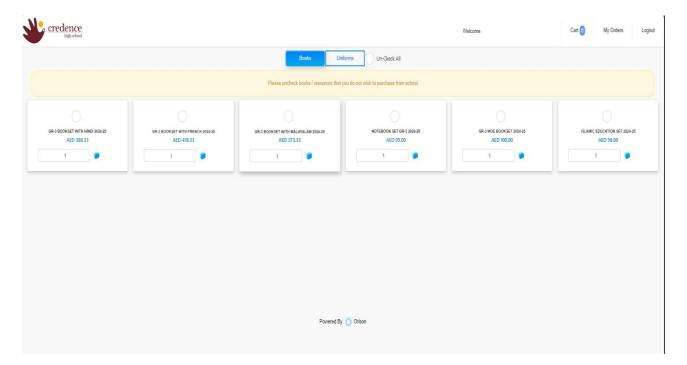
To download receipts for all paid tuition and transport fees ONLY.

Summary of all paid and due payments.

NEW link for purchase of books and uniforms.

Step 4 — Books and Uniform Online Shop

Click on books and uniform online shop. New window will be as below:

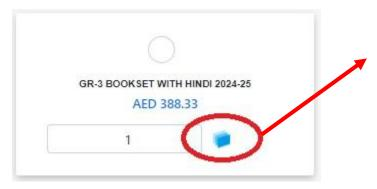


Books Purchase

To purchase books, please select the Books tab from the above interface and follow below steps:

- Book set must be chosen by the second language which includes all the textbooks and stationery except the Ministry and Islamic books.
- Notebook set must be purchased separately.

- Please select the Islamic education set if applicable (Note: Islamic Education is mandatory for all Muslims from Grade 1 to Grade 12)
- For any book set selected:

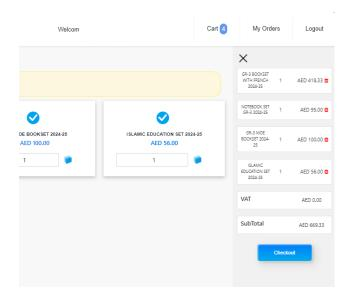


Click on this icon to see the list of the books which is included in the selected set.

Step 5 — Cart Summary

Cart Summary

Once you have made all the selections, you will be able to see the items in the cart summary of the purchase on the right side of your window.



Click on the checkout if you wish to place the order only for the books or select the uniform tab to add the uniforms to the cart.

The Order will not be complete unless the payment is made.

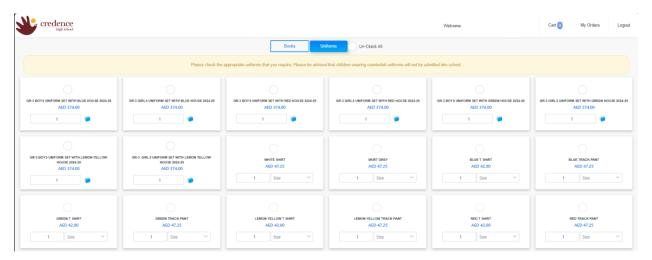
Click the below link to go to payment Instructions.

GO TO PAYMENT INSTRUCTIONS

Step 6 — Uniform Purchase

Uniform Purchase

On selecting Uniform tab the below window will appear:



- The uniform set is arranged by gender and house color, please choose the set by your child's gender and house color.
- You can select the uniform full set with the house color, or you can choose selective items whichever you want.
- If you are not sure about the size you may select any approximate size to place the order.
- On your visit to the school, after a trial of uniform, the correct size can be taken. Price may vary depending on the actual size taken, and this can be paid/adjusted over the counter.



Click on the icon to see the list of the Uniforms which are included in the set.

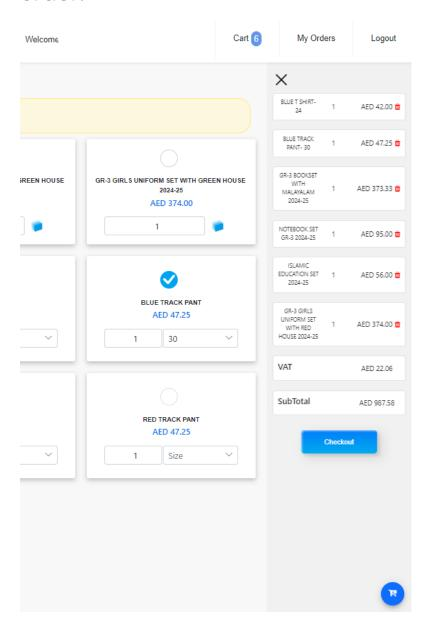
- The uniform set does not include the jacket/hoodie and lab coat (mandatory for G9, G10 & Science students of G11 and G12). This has to be selected separately.
- All the uniform items are Inclusive of 5% VAT.
- Once you have made the selection, you will be able to see the cart summary on the right side of your window.
- Click on the checkout after you have completed your selection for both books and uniforms.
- The Order will not be complete unless the payment is made.

Go to Payment Instructions



Payment Instructions

Once your cart is ready with the items you want to purchase, please proceed to the payment to place the order.



Please click on the Checkout

Tab on Right Side of your

window.

This will redirect you to the payment gateway

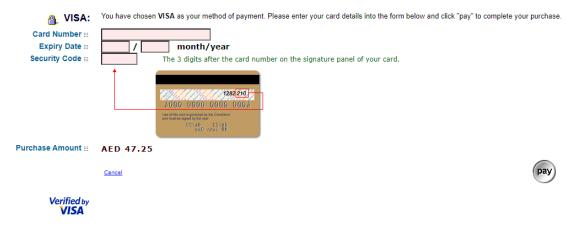


You have opted to pay 47.25 AED

Disclaimer: You are getting redirected to Payment Gateway. Click 'Proceed' to continue or 'Cancel' to abort. Please don't click 'Back' or refresh the page



Click 'Proceed'



I hereby authorise the debit to my VISA Account in favour of CREDENCE HIGH SCHOOL LLC

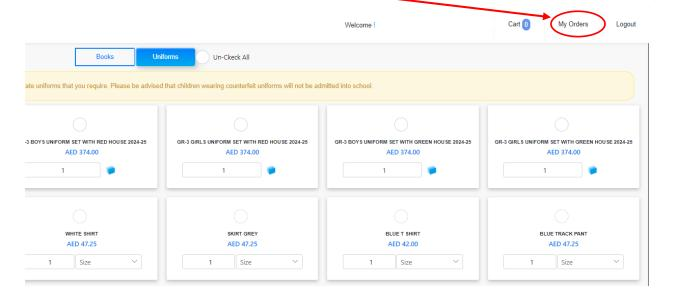
- Enter Your Card Details Carefully
- Then Click 'Pay' (pay)
- OTP Verification Please enter the One time Password which is received on your registered mobile Number.
- Click Submit

ONCE YOU HAVE DONE THE PAYMENT SUCCESSFULLY, YOUR ORDER WILL BE RECEIVED.

Step 8 - Order Summary and Payment Details

Order Summary and Payment Details

Once you have completed the payment, you can see your order summary and payment details on the same window under 'My Orders'.



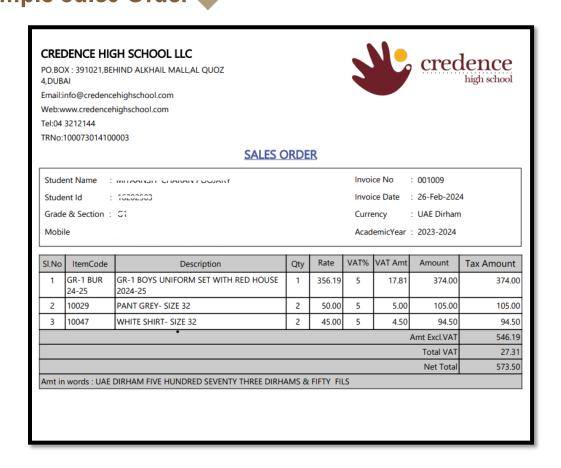
My Order



You can download the order summary once you have made the payment.

Please click on the Paid icon to download your sales order after 30 minutes of making the payment.






- 1. The school uniform and bookstore will now receive the above sales order.
- 2. You may visit the school on the uniform and books issuance dates shared with you to collect the same.
- 3. On your visit to the school, your items will be ready for handover, however the uniform may need to be taken after a trial in the school itself, if required.
- 4. The items will be handed over to you with the printed invoice.
- 5. Any item not delivered to you, will be handed over to your ward in their respective classroom.



- The software development and integration work is in progress to incorporate the tuition and transport fee payment in the same window as uniform and book purchase, so as to make all the payments seamless and convenient.
- Once this fee payment window is ready, the school will be communicating with you on the same.
- Currently the tuition and transport fee can be paid under the following tabs as shown below. Please refer page 5 of this document.







Thank you